USED ON
—

DWG NO.
C-100401



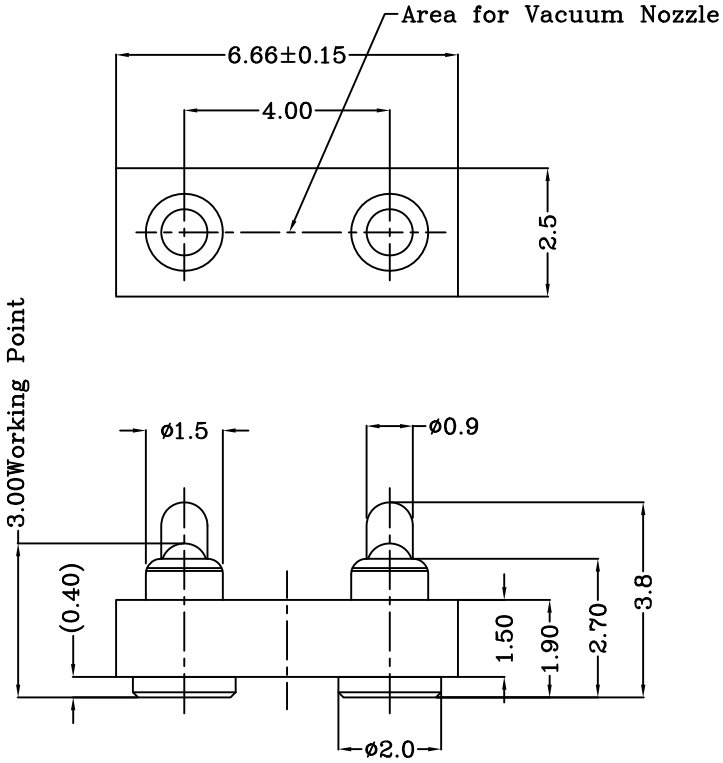

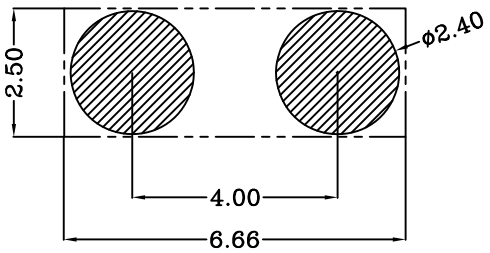

Recommended PCB Layout

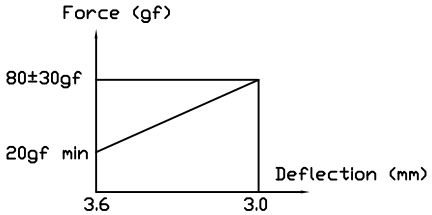

Notes:
1 Material, Housing: PA 4.6 (30% Glass Filled)
Color Black.
Contact: Brass
2 Mechanical demands:
Plating Plunger: Min. 0.4Um Au over 1.4um Ni
Plating Body: Min. 0.1 Um Au over 1.4um Ni.
3 Packing: Reel Tape

100401-2

PART NUMBER

DIMENSIONS IN MM
TOLERANCES UNLESS
OTHER SPECIFIED
0 = ±-
0.0 = ±0.15
0.00 = ±0.10
0.000 = ±
ANGLE: ±1°
SURF TEXTURE: 3.2
REMOVE BURRS. BREAK
SHARP EDGES R0.05 MAX
DO NOT SCALE PRINT

MATL	HT TR	FIN
1	—	—

DWN	APVD	
Qin	Lansing	Top-Link Electronics Ltd.
CHK	REL	
Jim		

NAME: BATTERY POGO CONNECTOR 2 POSITIONS
PGC-1.5-3.8-R-2P-4.0PH

SCALE		DWG NO.	SHEET	REV
1:1	A4	C-100401	1 OF 1	A

LTR	REVISION RECORD	APVD	DATE
	NEW		2008/10/06

LOC	DIST
-	-

THIS INFORMATION IS CONFIDENTIAL AND IS DISCLOSED TO YOU ON CONDITION THAT
NO FURTHER DISCLOSURE IS MADE BY YOU TO OTHER THAN TOP-LINK PERSONNEL WITHOUT
WRITTEN AUTHORIZATION FROM TOP-LINK LTD.